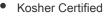
## PRODUCT DATA SHEET

# Purolite<sup>®</sup> A500SPlus

Polystyrenic Macroporous, Type I Strong Base Anion Resin, Chloride form, Sugar Grade

## PRINCIPAL APPLICATIONS

- Demineralization Sugar solutions
- Decolorization Sugar Solutions



- Certified by the WQA to NSF/ANSI-61 Standard

**REGULATORY APPROVALS** 



- 1 ft³ Sack
- 25 L Sack
- 5 ft<sup>3</sup> Drum (Fiber)
- 1 m3 Supersack
- 42 ft<sup>3</sup> Supersack



## **TYPICAL PHYSICAL & CHEMICAL CHARACTERISTICS:**

Polymer Structure	Macroporous polystyrene crosslinked with divinylbenzene
Appearance	Spherical Beads
Functional Group	Type I Quaternary Ammonium
Ionic Form	Cl⁻ form
Total Capacity	1.15 eq/L (25.1 Kgr/ft³) (Cl <sup>-</sup> form)
Moisture Retention	57 - 63 % (Cl <sup>-</sup> form)
Particle Size Range	425 - 1200 μm
< 425 µm (max.)	2 %
Uniformity Coefficient (max.)	1.6
Reversible Swelling, Cl <sup>-</sup> → OH <sup>-</sup> (max.)	20 %
Specific Gravity	1.08
Shipping Weight (approx.)	670 - 700 g/L (41.9 - 43.8 lb/ft³)
Temperature Limit	100 °C (212.0 °F) (Cl <sup>-</sup> form)
Temperature Limit	65 °C (149.0 °F) (OH <sup>-</sup> form)



LENNTECH

info@lenntech.com Tel. +31-152-610-900 www.lenntech.com Fax. +31-152-616-289

## **Hydraulic Characteristics**

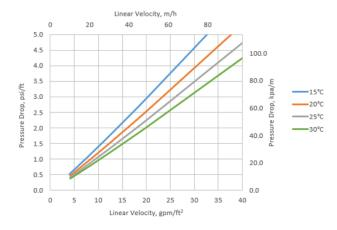
## PRESSURE DROP

The pressure drop across a bed of ion exchange resin depends on the particle size distribution, bed depth, and voids volume of the exchange material, as well as on the flow rate and viscosity of the influent solution. Factors affecting any of these parameters such as the presence of particulate matter filtered out by the bed, abnormal compressibility of the resin, or the incomplete classification of the bed—will have an adverse effect, and result in an increased head loss. Depending on the quality of the influent water, the application and the design of the plant, service flow rates may vary from 10 to 40 BV/h.

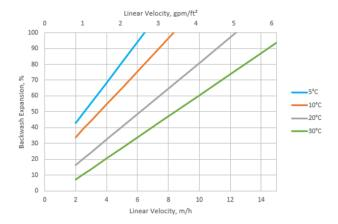
**BACKWASH** 

During up-flow backwash, the resin bed should be expanded in volume between 50 and 70% for at least 10 to 15 minutes. This operation will free particulate matter, clear the bed of bubbles and voids, and reclassify the resin particles ensuring minimum resistance to flow. When first putting into service, approximately 30 minutes of expansion is usually sufficient to properly classify the bed. It is important to note that bed expansion increases with flow rate and decreases with influent fluid temperature. Caution must be taken to avoid loss of resin through the top of the vessel by over expansion of the bed.

## PRESSURE DROP ACROSS RESIN BED



## **BACKWASH EXPANSION OF RESIN BED**





Americas

T +1 610 668 9090 F +1 610 668 8139 americas@purolite.com **EMEA** 

T +44 1443 229334 F +44 1443 227073 europe@purolite.com Asia Pacific

T +86 571 876 31382 F +86 571 876 31385 asiapacific@purolite.com

May 29, 2019 | Page 2 of 2